





Coloring Page



Illustrated and designed by Agnes Lemaire. © Copyright Aurora Production AG, 2004. All rights reserved.



Teamwork







Connect the dots, and then color the picture.



What is Missing?


Find and circle the five things in the top picture that are missing in the bottom picture.



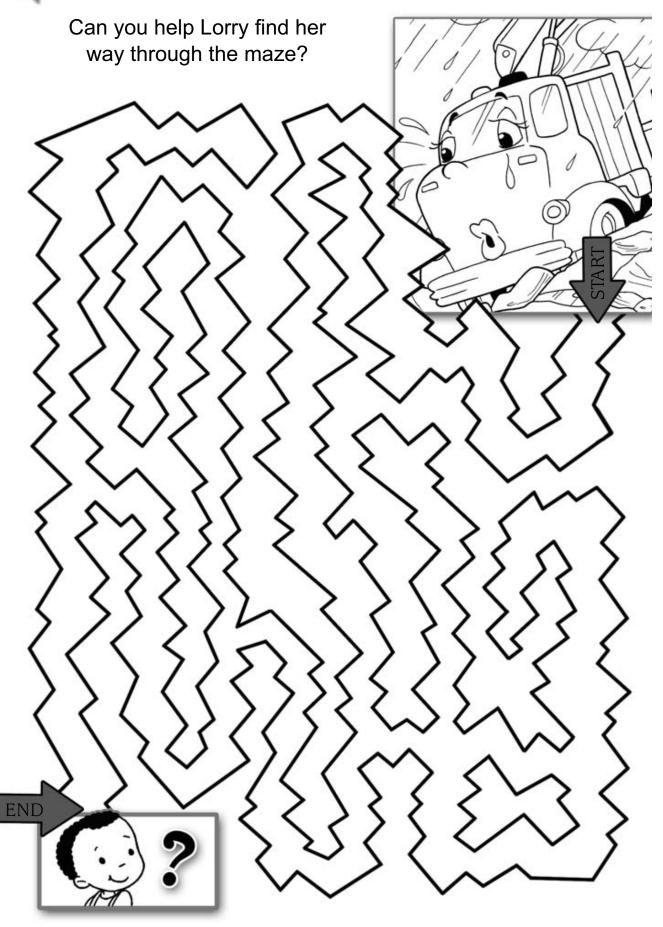




Can you find Dee the DumpTruck's shadow? Circle it.



A-Maze-ing Help





Number Coloring





Mr. Oversite Model

May require adult assistance


Materials needed:

- A toilet paper roll
- Glue

- Scissors
- Color pencils, markers or crayons

Instructions:

- 1. Color the pieces and cut them out.
- 2. Glue a rectangular piece of color paper around the toilet paper roll.
- 3. Glue the tool belt around the center of the roll.
- 4. Glue on the head and arms.
- 5. Glue the feet onto the front of the roll.
- 6. Glue the hammer onto the tool belt or into one of the hands.



(Page intentionally blank)

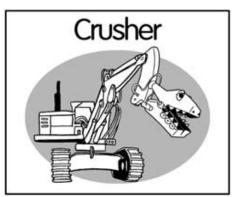


Memory Game

To prepare: Cut out the cards. There are 42 cards in total and 21 sets.

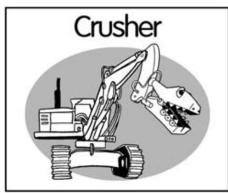
To play: Place cards face down on a flat surface. Take turns picking two cards at every turn, to try and find the matching pair. The winner is the one who has the most sets at the end of the game.


































(Page intentionally blank)


Memory Game page 2




































(Page intentionally blank)

Memory Game page 3





































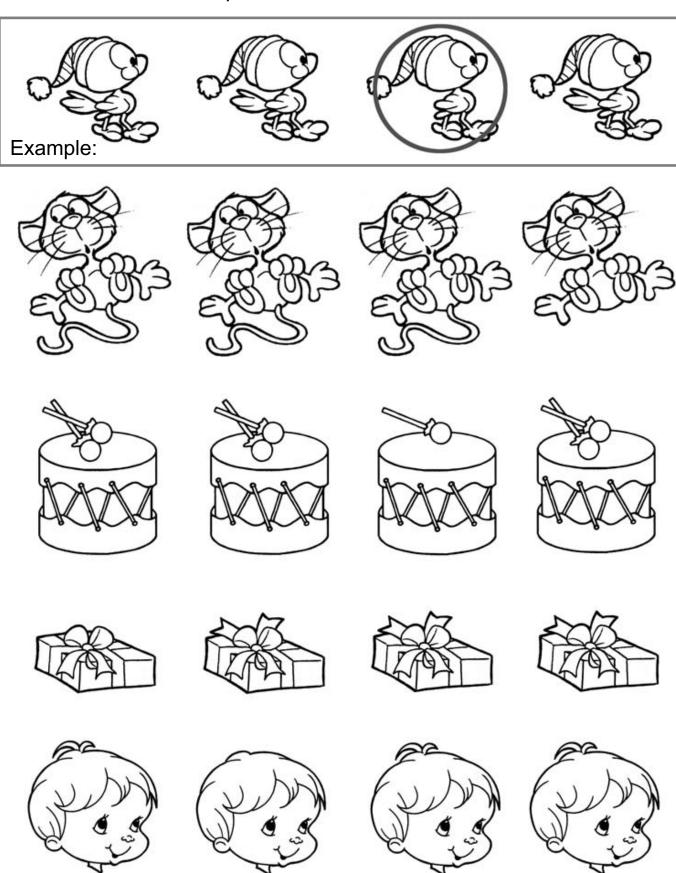


(Page intentionally blank)



Find the Odd One

Circle the picture that is different in each row.






Find and circle the five things in the top picture that are missing in the bottom picture.





A-maze-ing Christmas

Start at the arrows, and find your way through the maze to reach each loving deed you can do for others.

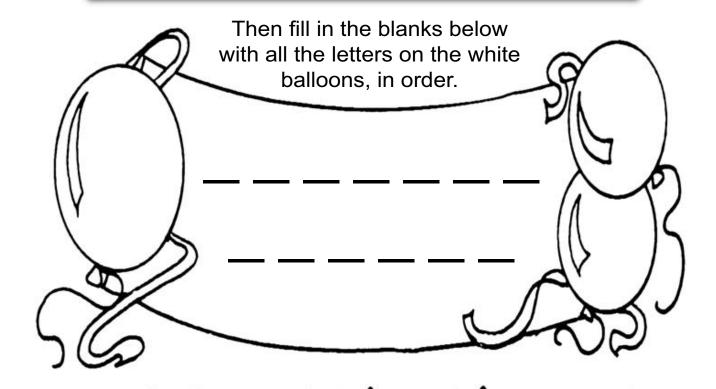




The Secret Sign

Color all balloons blue that have these letters:

p, I, m, n, q, k, I, v, b, d, f, g, j





άθοθοβοθο Βοθοδοδο Θοθοδοδο Θοθο

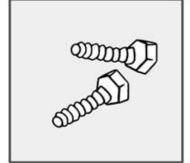


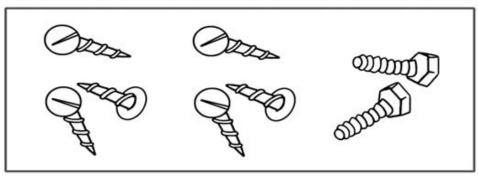
Find the Same

Circle the picture in each row that matches the picture in the left square.



























How Many?

How many trucks can you find on this page?





Dress Up

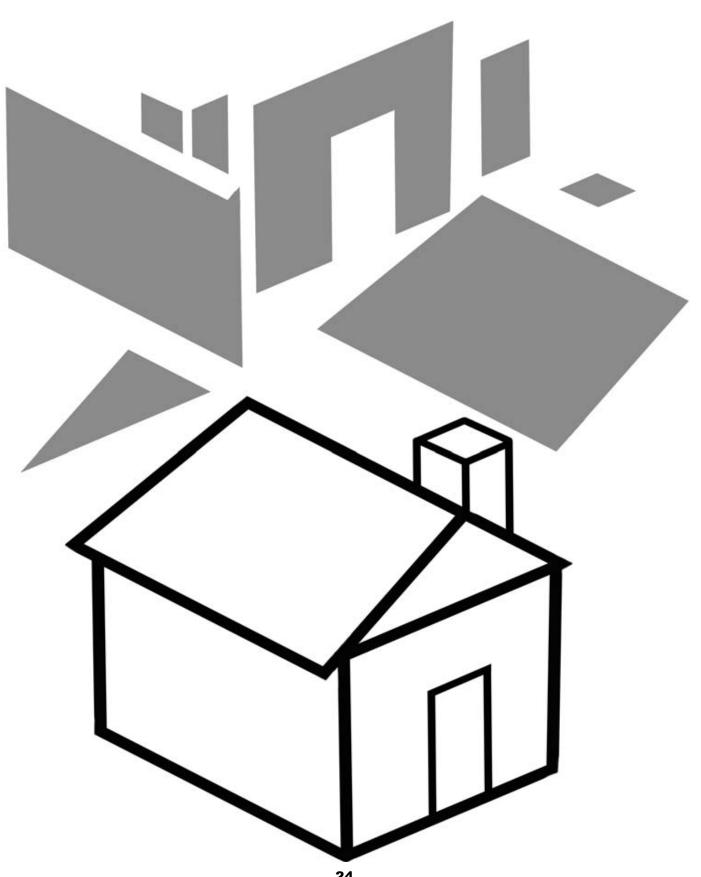
Draw a line from Mr. Oversite to the kind of clothes, shoes and hat that he would wear to work.





Build a House


Can you help build this house?
Draw a line from the shapes to the matching blanks in the house.






Matching Clowns


Draw a line from the clowns to their matching balloons. Clue: Check their hats and clothes.




Coloring Page





Crew and Co Answer Sheet

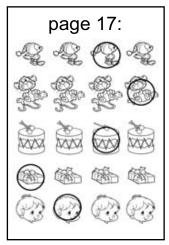










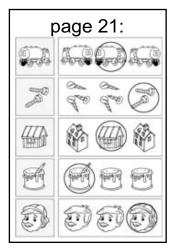









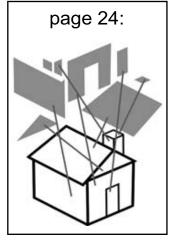

















Don't miss any of the fun stories in the "Crew and Co" series.

- Dugs and Dee
- Not Now
- Rain and Rumble
- BuildingBuddies
- Start ... Stop!
- Crewand Co'sChristmas





